

S15MS Series WR15 Frequency Extension Modules 50 to 75 GHz

WR15 WR12 WR10 WR08 WR06 WR05 WR03 WR02.2

DESCRIPTION

The S15MS Series will expand your existing microwave Signal Generator capabilities to conduct measurements in WR-15 (50-75 GHz). These frequency extension modules easily connect to the output of a signal generator providing a high performance source for DUT characterization activities. Characterize the DUT with the confidence that it will produce accurate results with superior performance of output power, spurious and harmonics. Specialized part numbers are available to avoid using an external power supply.



HIGHLIGHTS

- Modular design
- High Output Power of +11 dBm
- Microwave synthesizer determines frequency accuracy and resolution
- Phase noise adheres to 20 log (n) degradation
- Adjustable Height Control
- Optional power supply configuration for PSG
- Full continuous waveguide band coverage
- RoHS compliant

^OM, Inc.

- Maximum power with close proximity connections
- Ample power for most test conditions
- Precise setting of mm-wave frequencies
- Spectral purity enables phase noise measurements
- Convenient connections to DUT on test benches
- Simplify setup by using synthesizer as power supply
- Flexibility to handle multiple applications
 - Environmentally friendly



ELECTRICAL AND PERFORMANCE SPECIFICATIONS (+25°C)

After a 0.5 hour warm-up period, the S15MS module will satisfy the following specifications

Electrical Characteristics ¹	MIN	ТҮР	MAX
System Operating Frequency	50		75
RF out (dBm) typ. ²	+8	+11	+14
Higher order output harmonics (dBc) typ. ³		< -20	
In-Band Spurious (dBc) typ.4		≤ -20	
RF in VSWR		≤ 2.0	
RF out VSWR		≤ 1.7	
Operating Temperature Range	+20° C	+25° C	+30° C

Module Characteristics ¹	Description
Test Port, System Output Interface ⁵	WR-15
RF System Input	SMA(f)
RF Input Frequency	12.5 to 18.8 GHz
RF Input Power	$+10 \text{ dBm} \pm 1.5 \text{ dB}$
RF Input Damage Level	+20 dBm
RF Multiply Factor	x4
DC (+12 VDC) Power Requirements	+1.5 A, typ.
Size (L x W x H) ⁶	5.33" × 4.25" × 2.70"
Weight	< 2 lbs

¹ Specifications are typical and subject to change without notice

² As there are no internationally recognized power standards above 110 GHz, any power data supplied above 110 GHz is traceable only to OML's Calorimeter

³ As relates to the desired output frequencies. Applicable only with Keysight PSG & 8360 series synthesizers and Anritsu MG36xx, 68xxx/69xxx & 67xx series synthesizers.

⁴ In-band mixing products. Typically ≤-15 dBc in the lower 10% of the waveguide band. Applicable only with Keysight PSG & 8360 series synthesizers and Anritsu MG36xx, 68xxx/69xxx & 67xx series synthesizers.

⁵ Test Port Flange Configuration is compatible with MIL-DTL-3922/67D (UG387/U-M)

⁶ Height excludes the adjustable rubber feet length and depth dimension excludes the output waveguide length

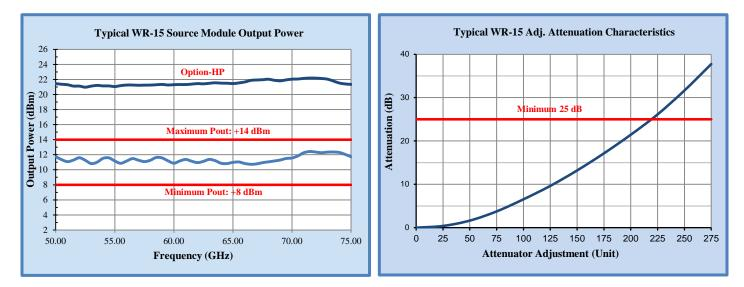
S15MS Datasheet: Rev. E Release Date: 09-2021



WR15 WR12 WR10 WR08 WR06 WR05 WR03 WR02.2

TYPICAL PERFORMANCE

The following typical performance is possible with the S15MS Series modules.



ORDER INFORMATION

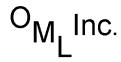
Model	Description
S15MS	WR-15 Source Module Accessories: DC power cable, Dual Banana Plug to 7 Pin Circular Bayonet Plug (V00DCBC1)
S15MS -AG	WR-15 Source Module, Option AG (Keysight DC power cable) Accessories: DC power cable (V00DCDC2), RF Cable SMA (m/m) (V00LOIF)

Options	
-A	Adds 0 to 25 dB Manual Adjustable Attenuator to the RF Path

Standard Accessories	
V00DCBC11	Dual Banana Plug to 7 Pin Circular Bayonet Plug DC power cable, 3 ft
VDCPW12-51	DC Power Supply (7-Pin Output Circular Jack & US AC Power Cord), 12VDC 5A Output.
V00DCDC22	D connector plug to 7 pin Circular Bayonet Plug DC power cable, 6 ft (Keysight PSG series with "Source module interface" output)
VDCPW09-43	DC Power Supply (7-Pin Output Circular Jack & US AC Power Cord), 9VDC 4.5A Output.
V00LOIF	Test Port Ext. Cable, DC to 18 GHz, 3 ft, SMA(m) - SMA(m), 50 Ohm
V00DCBC11	Dual Banana Plug to 7 Pin Circular Bayonet Plug DC power cable, 3 ft
VDCPW12-51	DC Power Supply (7-Pin Output Circular Jack & US AC Power Cord), 12VDC 5A Output.

¹ Applicable to SxxMS models only ² Applicable to SxxMS-AG models only

³ Required for Keysight PSG series signal generator without "Source module interface" output to energize OML source module

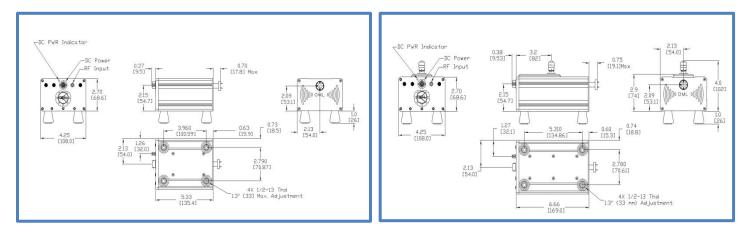


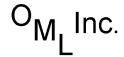
S15MS Datasheet: Rev. E Release Date: 09-2021



WR15 WR12 WR10 WR08 WR06 WR05 WR03 WR02.2

MECHANICAL DIMENSIONS (If necessary, contact OML for more detailed drawings)





S15MS Datasheet: Rev. E Release Date: 09-2021